# DAILY COTTON REPORT

2 Jan 2024

- COTTON
- COCUDAKL
- KAPAS

Kedia Stock & Commodities Research Pvt. Ltd.



Research Advisory | White Labelling | Digital Marketing

## DAILY COTTON UPDATE

2 Jan 2024

### **KEDIA** ADVISORY

#### **Cotton Complex**

Commodity	Expiry	Open	High	Low	Close	% Change
COTTONCANDY	31-Jan-24	56160.00	56300.00	56100.00	56180.00	-0.07
COTTONCANDY	28-Mar-24	57780.00	58000.00	57780.00	57900.00	-0.31
COCUDAKL	19-Jan-24	2,740.00	2,747.00	2,711.00	2,722.00	-1.45
COCUDAKL	20-Feb-24	2,752.00	2,760.00	2,724.00	2,733.00	-1.62
KAPAS	30-Apr-24	1,553.00	1,555.00	1,541.00	1,548.00	-0.51


#### International Rates


Commodity	Price	Open	High	Low	% Chg
US COTTON	81.00	80.81	81.75	80.44	0.06
ZCE COTTON	15470.00	15465.00	15535.00	15355.00	-0.13
ZCE COTTON YARN	20495.00	20495.00	20805.00	19940.00	0.29
USDINR	83.31	83.32	83.23	83.29	0.04

Cotton candy prices retreated by -0.07%, settling at 56180, as profit booking followed earlier gains driven by the Cotton Association of India (CAI) maintaining its pressing estimate for the 2023-24 season at 294.10 lakh bales of 170 kg each. Total supply until the end of November was estimated at 92.05 lakh bales, including market arrivals of 60.15 lakh bales, imports of 3 lakh bales, and opening stocks of 28.90 lakh bales. CAI President Atul S Ganatra noted that reports of pink bollworm infestation in the cotton crop have seen a decline, reducing from 30.62% during 2017-18 to 10.80% in 2022-23. The infestation of pink bollworm is observed in cotton-growing areas across the country's north, central, and south zones. Certified cotton stocks, deliverable against contracts, dropped to 6,325 bales on December 5th from their highest level in over two years at 87,770 bales on December 1st. Brazilian cotton shipments in November reached 253.71 thousand tons, up 12% compared to October 2023 but down 5.5% compared to November 2022. The International Cotton Advisory Committee (ICAC) projected a second consecutive year of global cotton production outpacing consumption. Global cotton lint production is expected to grow 3.25% YoY to 25.4 million metric tons in the 2023-2024 season, while consumption is forecasted to marginally decline to 23.4 million metric tons. Technically, the market witnessed long liquidation, with open interest remaining unchanged at 209. Support for Cotton candy is identified at 56080, potentially testing 55990 below this level. Resistance is likely at 56280, with a move above leading to potential testing at 56390.

Disclaimer: http://bit.ly/2ziDavw









#### **Spot Rates**

Commodity	Location	Price	% Chg
29 mm Cotton	राजकोट	26,429.95	-0.27
29 mm Cotton	कादी	26,532.60	0.1

#### **Open Interest Snapshot**

Commodity	Expiry	% Change	% Oi Change	Oi Status
COTTONCANDY	31-Jan-24	-0.07	0.00	Long Liquidation

#### **Technical Chart**




#### BUY COTTONCANDY JAN @ 56000 SL 55800 TGT 56300-56500. MCX

#### **Trading Levels**

Commodity	Expiry	Close	R2	R1	PP	S1	\$2
COTTONCANDY	31-Jan-24	56180.00	56390.00	56280.00	56190.00	56080.00	55990.00
COTTONCANDY	28-Mar-24	57900.00	58110.00	58000.00	57890.00	57780.00	57670.00

#### Disclaimer: http://bit.ly/2ziDavw







#### **Spot Rates**

Commodity	Location	Price	% Chg
Cotton Seed Oilcake	आकोला	2,769.60	0.25
Cotton Seed Oilcake	Seed Oilcake कादी 2,734.60		-0.32

#### **Open Interest Snapshot**

Commodity	Expiry	% Change	% Oi Change	Oi Status
COCUDAKL	19-Jan-24	-1.45	-4.58	Long Liquidation
COCUDAKL	20-Feb-24	-1.62	7.12	Fresh Selling



#### SELL COCUDAKL JAN @ 2750 SL 2790 TGT 2700-2660. NCDEX

#### **Trading Levels**

Commodity	Expiry	Close	R2	R1	PP	S1	S2
COCUDAKL	19-Jan-24	2,722.00	2763.00	2727.00	2727.00	2707.00	2691.00
COCUDAKL	20-Feb-24	2,733.00	2775.00	2739.00	2739.00	2718.00	2703.00

#### Disclaimer: http://bit.ly/2ziDavw



in @kediaadvisory

(i) @kediaadvisory



/kediaadvisory

#### **Spot Rates**

Commodity	Location	Price	% Chg
Kapas	राजकोट	1,394.10	-0.54
Kapas	कादी	1,400.80	0

#### **Open Interest Snapshot**

Commodity	Expiry	% Change	% Oi Change	Oi Status
KAPAS	30-Apr-24	-0.51	-0.69	Fresh Selling



**Technical Chart** 

BUY KAPAS APR @ 1540 SL 1530 TGT 1560-1580. NCDEX


**Trading Levels** 

Commodity	Expiry	Close	R2	R1	PP	S1	S2
KAPAS	30-Apr-24	1,548.00	1562.00	1555.00	1548.00	1541.00	1534.00



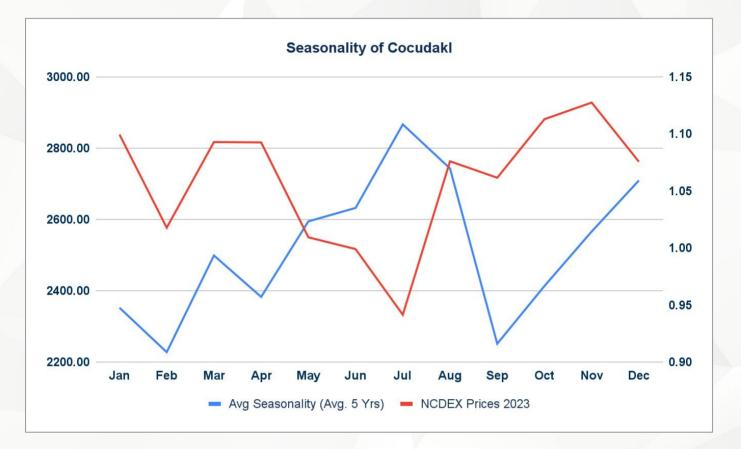


in @kediaadvisory



Seasonality 2 Jan 2024

## KEDIA ADVISORY





#### Disclaimer: http://bit.ly/2ziDavw



in @kediaadvisory

(i) @kediaadvisory



DISCLAIMER

This Report is prepared and distributed by Kedia Stocks & Commodities Research Pvt Ltd. Our SEBI REGISTRATION NUMBER - INH000006156. for information purposes only. The recommendations, if any, made herein are expressions of views and/or opinions and should not be deemed or construed to be neither advice for the purpose of purchase or sale through KSCRPL nor any solicitation or offering of any investment /trading opportunity. These information/opinions/ views are not meant to serve as a professional investment guide for the readers. No action is solicited based upon the information provided herein. Recipients of this Report should rely on information/data arising out of their own investigations. Readers are advised to seek independent professional advice and arrive at an informed trading/investment decision before executing any trades or making any investments. This Report has been prepared on the basis of publicly available information, internally developed data and other sources believed by KSCRPL to be reliable. KSCRPL or its directors, employees, affiliates or representatives do not assume any responsibility for or warrant the accuracy, completeness, adequacy and reliability of such information/opinions/ views. While due care has been taken to ensure that the disclosures and opinions given are fair and reasonable, none of the directors, employees, affiliates or representatives of KSCRPL shall be liable for any direct, indirect, special, incidental, consequential, punitive or exemplary damages, including lost profits arising in any way whatsoever from the information/opinions/views contained in this Report. The possession, circulation and/or distribution of this Report may be restricted or regulated in certain jurisdictions by appropriate laws. No action has been or will be taken by KSCRPL in any jurisdiction (other than India), where any action for such purpose (s) is required. Accordingly, this Report shall not be possessed, circulated and/ or distributed in any such country or jurisdiction unless such action is in compliance with all applicable laws and regulations of such country or jurisdiction. KSCRPL requires such a recipient to inform himself about and to observe any restrictions at his own expense, without any liability to KSCRPL. Any dispute arising out of this Report shall be subject to the exclusive jurisdiction of the Courts in India.

# KEDIA ADVISORY

### **KEDIA STOCKS & COMMODITIES RESEARCH PVT LTD**

Mumbai, India SEBI REGISTRATION NUMBER - INH000006156 For more details, please contact: +91 93234 06035 / 96195 51022 Email: info@kediaadvisory.com

Regd.Off.: 1, 2, 3 & 4, 1st Floor, Tulip Bldg, Flower Valley Complex, Khadakpada Circle, Kalyan-(W), Mumbai-421301